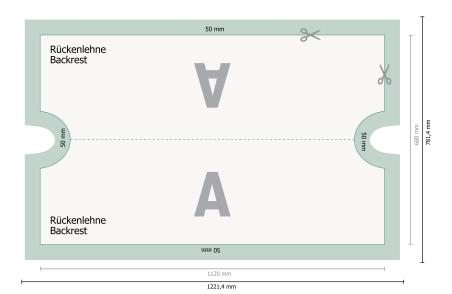
# Logo benches





Please remove the die line fom the download template before generating your printfiles. Please provide a second file (view file) to specify the position of the die line.

Dataformat (incl. inlay) backrest: 122,14 x 78,14 cm

**Trimmed size backrest:** 112 x 68 cm

**Dataformat (incl. inlay) seat surface:** 99,14 x 78,14 cm

**Trimmed size seat surface:** 84 x 64 cm

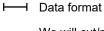
## **Explanation of symbols**

A

Reading direction



Trimmed size



We will cut/perforate your product here



inlay



Creasing/Folding

### Please note:

Allow for trim allowance and safety margin according to instructions.

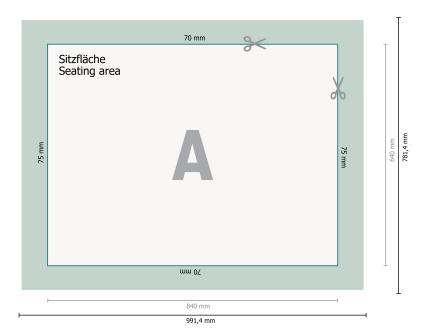
Arrange background graphics, images or graphics up to the edge of the data format.

Tolerances may occur during production due to cutting, punching and folding processes.

Printing data: Instructions and templates can be found under the menu item *Printing data* at www.onlineprinters.co.uk

## Logo benches





Please remove the die line fom the download template before generating your printfiles. Please provide a second file (view file) to specify the position of the die line.

**Dataformat (incl. inlay) backrest:** 122,14 x 78,14 cm

**Trimmed size backrest:** 112 x 68 cm

**Dataformat (incl. inlay) seat surface:** 99,14 x 78,14 cm

**Trimmed size seat surface:** 84 x 64 cm

## **Explanation of symbols**

A

Reading direction



Trimmed size



H Data format



We will cut/perforate your product here



inlay

-- Creasing/Folding

### Please note: